Reception



Computing Newsletter 2024

Dear Parents,

As part of our on-going efforts to keep you up to date with what your child will be learning we have put together a Computing newsletter giving you an over view the computing skills we will be covering in Reception, along with some useful tips and websites to help you support your child at home.

Computing is not explicitly mentioned as part of the England EYFS curriculum, however, many topics can be explored using technology to produce creative work and solve problems. Throughout the year your child will be covering many key skills in computing. These skills will be revisited in through a variety of activities, programs and Apps over the year, linked to the themes that we are exploring.



Reception Computing Skills

Mouse and Trackpad Skills – using Mini Mash, Maths City and other Apps

• This includes clicking, navigating using the movement of the mouse and dragging and dropping.

• Activities that aim to support children in developing the hand-eye coordination skills and fine-motor required to operate a mouse effectively.

• A typical laptop trackpad is also introduced when the children are ready.

Keyboard Skills – using 2Create a Story, 2Count

• This includes simple typing, capital letters and function keys such as 'enter'.

Drawing skills – using 2Paint

• This includes choosing pens and style and composing drawn images on screen.

• The children use an iPad as well as a mouse to enable them to mark make using touch.

Technology Around Us

• The children explore everyday technology through role-play.

Hardware

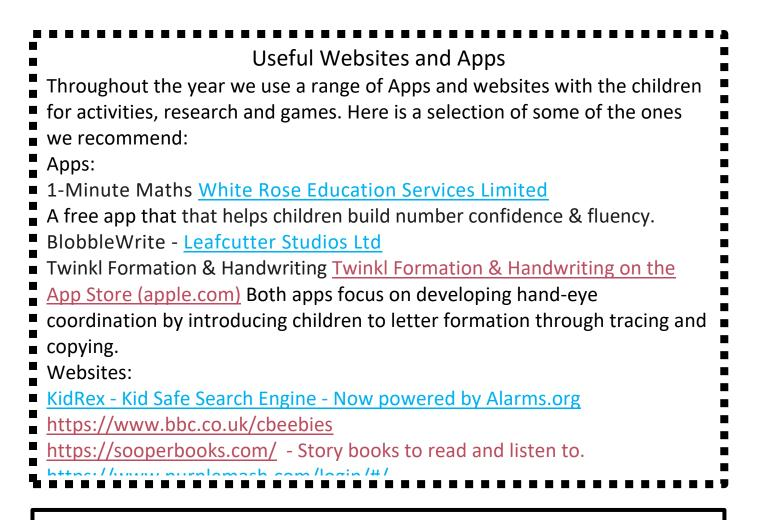
• Introduces knowledge about the parts of a computer and iPad and how to look after equipment.

Safety and Privacy

- Through PSHE sessions we aim lay the foundations for online safety awareness.
- We introduce the idea of ownership and privacy.
- We discuss how to recognise when you are not comfortable with something.
- We discuss who the children can tell if they see or hear something they are unsure of
- We introduce the idea of how to say no to something
- Keeping healthy; link to screen time

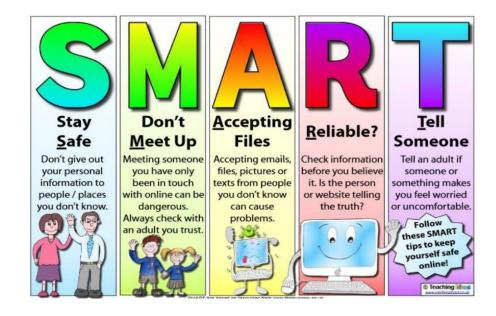
Using Mini Mash/Purple Mash with an Individual Login

• The children learn how to login and navigate Mini Mash using individual accounts. This can be used for home learning or as part of their progression in school. The children will receive their passwords for Purple Mash after half term.




We teach our children to be safe...

When using these sites, we are always aware of the need to keep our children safe. Within all lessons we discuss the need to question what it is we are researching and to challenge what the internet tells us (looking for further reinforcement of the information given to prove its authenticity). We follow the SMART acronym:



Age 14+



Keeping our children safe whilst they are online is high on the national education agenda – keeping up to date with the websites, APPS and games they can access can be difficult. To help we have put together a list of websites that you might find helpful. They are full of good advice and tips.

https://www.nspcc.org.uk/keeping-children-safe/online-safety https://www.internetmatters.org/issues/ https://www.childnet.com/